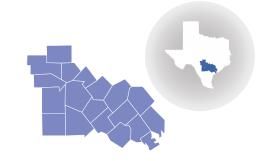
Alamo Region

REGIONAL SNAPSHOT

The 19-county Alamo region covers about 17,300 square miles (land) in south central Texas, stretching from Fredericksburg and Kerrville in the Hill Country to Port Lavaca on the Gulf Coast.

The region includes two metropolitan statistical areas (MSAs): the San Antonio-New Braunfels MSA and the Victoria MSA.



\$201.2 Billion

ALAMO REGION GROSS DOMESTIC PRODUCT, 2022

ABOUT 8.4 PERCENT OF TEXAS' GDP OF \$2.4 TRILLION.

ALAMO REGION COUNTIES:

Atascosa Bandera Bexar Calhoun Comal Dewitt Frio Gillespie Goliad Gonzales Guadalupe Jackson Karnes Kendall Kerr Lavaca Medina Victoria Wilson

POPULATION CHANGE (2012 TO 2022)

REGION

IR.RM

15.10/n

6.20/n

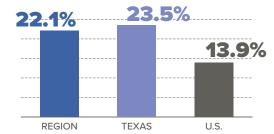
Comal County led regional gains during this period at 60.7 percent. Thirteen of the region's 19 counties gained population during the past 10 years.

JOBS & WAGES

Alamo region employment rose by 22.1 percent between 2012 and 2022, close with statewide growth. The most concentrated regional industries include jobs in hunting and trapping, pipeline transportation of natural gas, support activities for mining and national security. These industries have a high location quotient (LQ). An LQ of 1.25 or higher indicates the industry is highly concentrated and unique to the regional economy. Warehousing and storage industry led regional job growth, increasing by 294 percent between 2012 and 2022.

LQ

PERCENT CHANGE IN TOTAL JOBS, 2012 TO 2022



TOP INDUSTRIES BY LOCATION QUOTIENT, 2022

HUNTING AND TRAPPING 10.86

PIPELINE TRANSPORTATION OF NATURAL GAS 4.65

SUPPORT ACTIVITIES FOR MINING 3.95

NATIONAL SECURITY AND INTERNATIONAL AFFAIRS 3.53

RESIN, SYNTHETIC RUBBER, AND ARTIFICIAL AND SYNTHETIC FIBERS AND FILAMENTS MANUFACTURING







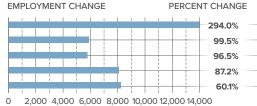
\$100,000

INDUSTRIES WITH LARGEST TOTAL JOBS GROWTH, 2012 TO 2022

WAREHOUSING AND STORAGE

COMPUTER SYSTEMS DESIGN AND RELATED SERVICES MANAGEMENT, SCIENTIFIC AND TECHNICAL CONSULTING SERVICES

INDIVIDUAL AND FAMILY SERVICES
BUILDING EQUIPMENT CONTRACTORS





\$50,000

\$0

Glenn Hegar

Texas Comptroller of Public Accounts

To see the complete 2024 Regional Reports, visit: comptroller.texas.gov/economy/economic-data/regions/2024/

\$150,000