REGIONAL SNAPSHOT



METROPLEX REGION COUNTIES:

COLLIN COOKE DALLAS DENTON ELLIS HOOD ERATH HUNT FANNIN JOHNSON GRAYSON KAUFMAN

NAVARRO PALO PINTO PARKER ROCKWALL

SOMERVELL TARRANT WISE

METROPLEX REGION

GROSS DOMESTIC PRODUCT. 2020

METROPLEX REGION

The 19-county Metroplex region covers about 15,600 square miles, stretching from Oklahoma south to the Brazos River and from the Cedar Creek Reservoir in the east to Possum Kingdom Lake in the west.

The region includes two metropolitan statistical areas (MSAs): The Sherman-Denison MSA and the Dallas-Fort Worth-Arlington MSA, which, in turn, comprises two Metropolitan Divisions (MDs): the Fort Worth-Arlington MD and the Dallas-Plano-Irving MD.

POPULATION CHANGE

Between 2010 and 2020, the region was one of the fastest growing in the nation, adding more than 1.3 million people, a nearly 20 percent increase. Several counties in the region exceeded 30 percent growth during this period - Kaufman (40.6 percent), Rockwall (37.6 percent), Denton (36.8 percent), and Collin (36.1 percent).





PERCENT CHANGE IN TOTAL JOBS, 2010 TO 2020

TEXAS

17.1%

7.8%

115

22.0%

REGION

AVERAGE ANNUAL WAGES



Nearly 4 million people were employed in the region in 2020. Industries related to communications and air transportation are among the most concentrated. These industries have a high location quotient or LQ (above 1.25), indicating they're unique to the regional economy and enjoy a competitive advantage in the region. Jobs in the warehousing and storage industry led regional job growth, increasing by nearly 41,000 jobs, a 184 percent gain between 2015 and 2020.

10



LOCATION QUOTIENT, 2020


- COMMUNICATIONS EQUIPMENT MANUFACTURING 3.68 SCHEDULED AIR TRANSPORTATION 3.35
 - NONDEPOSITORY CREDIT INTERMEDIATION 3.06
 - OTHER TELECOMMUNICATIONS 2.73 2.62
 - OIL AND GAS EXTRACTION

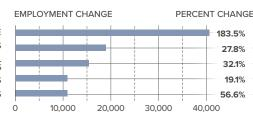
INDUSTRIES WITH LARGEST TOTAL JOBS GROWTH, 2015 TO 2020


WAREHOUSING AND STORAGE COMPUTER SYSTEMS DESIGN AND RELATED SERVICES MANAGEMENT, SCIENTIFIC AND TECHNICAL CONSULTING SERVICES BUILDING EQUIPMENT CONTRACTORS COURIERS AND EXPRESS DELIVERY SERVICES

Glenn Hegar











Texas Comptroller of Public Accounts

THE METROPLEX REGION IS ONE OF THE COMPTROLLER'S 12 ECONOMIC REGIONS.

Sources: JobsEQ: U.S. Bureau of Labor Statistics Quarterly Census of Employment and Wages; U.S. Census Bureau; U.S. Bureau of Economic Analysis, Texas Comptroller of Public Accounts 96-1779-6 (6-22)

To see the complete 2022 Regional Reports, visit: comptroller.texas.gov/economy/economic-data/regions/2022/